- GENERAL NOTES

 1. THE DRAWINGS DEPICTED HEREIN REPRESENT PRELIMINARY LAYOUTS OF A WASTEWATER TREATMENT SYSTEM CAPABLE OF TREATING THE DOMESTIC WASTE CONSTITUENTS NOTED IN TABLE 1

- IN TABLE 1.

 ECOPOD REACTOR BOX SHALL BE CONSTRUCTED OF AISI 304/304L STAINLESS STEEL.

 TANK MATERIAL OPTIONS:

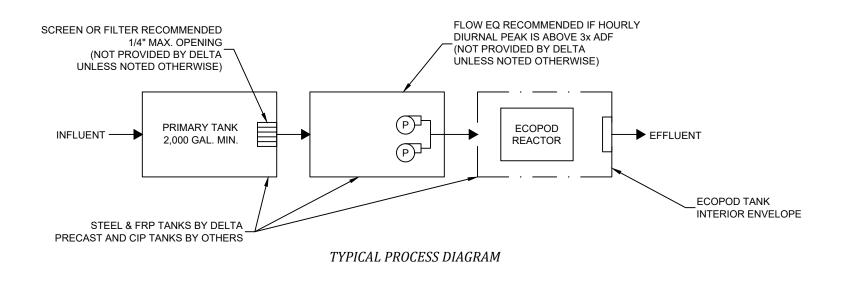
 3.1. CARBON STEEL PER ASTM A36 W/COATING PER DELTA STANDARDS,
 3.2. FIBERGLASS REINFORCED PLASTIC (FRP) (NOT ALL MODELS),
 3.3. PRECAST CONCRETE PER ENGINEER OF RECORD REQUIREMENTS, BY OTHERS,
 3.4. CAST-IN-PLACE CONCRETE PER ENGINEER OF RECORD REQUIREMENTS, BY OTHERS,
 BLOWERS, WEIRS, CONTROL PANELS, AND VARIOUS SMALL PARTS SHALL BE SHIPPED UNASSEMBLED AND SECURELY PACKAGED, TO BE INSTALLED BY CONTRACTOR.

 SEE INSTALLATION GUIDE FOR INSTALLATION DETAILS.
 CONTRACT AN WITDELTA REPRESENTATIVE REGARDING DEVIATIONS FROM THESE STANDARDS.

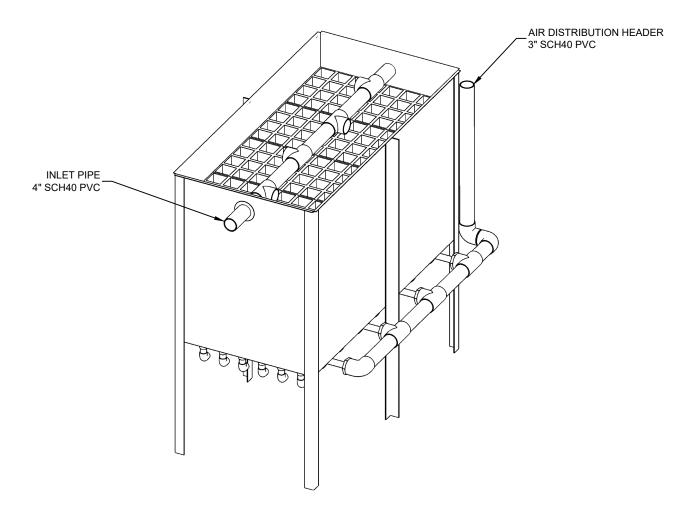
TABLE 1 PROCESS PARAMETERS DELTA E400D BOD ONLY		
PARAMETER	MINIMUM	MAXIMUM
AVERAGE DAILY FLOW	=	4,000 GPD
PEAK DAILY FLOW	-	6,000 GPD
INFLUENT BOD ₅	-	10 LB/DAY
AIR TEMPERATURE	-	115 °F
WATER TEMPERATURE	68 °F	68 °F
RELATIVE HUMIDITY	10%	90%
SITE ELEVATION	0 FT AMSL	3,000 FT AMSL

	TABLE 2 AIR DEMAND	
PARAMETER	UP TO 1,000 FT AMSL	1,000 TO 3,000 FT AMSL
STANDARD AIRFLOW	49 SCFM	56 SCFM
SITE AIR REQUIREMENT	55 ICFM	68 ICFM
BLOWER INLET AIR	67 ICFM	67 ICFM
AIR HEADER SIZE	3 IN	3 IN
MIN. TANK VENT X-SECT. AREA	27.6 IN ² 1 EA 6"	27.6 IN ² 1 EA 6"
BLOWER SELECTION	FPZ SCL K04-MS	FPZ SCL K04-MS ³
NOISE LEVEL	65.0 dB(A)	65.0 dB(A)
AIR TEMPERATURE RISE ¹	41 F (22.8 C)	41 F (22.8 C)
BLOWER INLET DIAMETER	1.5 IN NPT	1.5 IN NPT
BLOWER OUTLET DIAMETER	1.5 IN NPT	1.5 IN NPT
MOTOR POWER RATING ²	2 HP	2 HP
OPERATING POWER	1.1 KW	1.1 KW
	1.1 KW IR TEMPERATURE WHEN SPECIFYING	

- 2. REVIEW BLOWER MANUFACTURER CUTSHEETS FOR ADDITIONAL ELECTRICAL INFORMATION.
- 3. USE ALTERNATIVE BLOWER GARDNER DENVER 2L ON HIGH ELEVATION RANGE IF REQUIRED. SEE CALCULATIONS FOR DETAILS.







ECOPOD REACTOR LAYOUT 1

Ą	10/12/21	AOB	ADDED TRIMETRIC VIEW	I _ _
				Delta Treatment Systems, LLC
				Detta Treatment Systems, Elec
				treatment systems An Infilitator Water Technologies Company
				Fill Hilliador Halia Tourinogras Company
				COPYRIGHT (C) 2021 DELTA TREATMENT SYSTEMS, LLC (DTS). INFORMATION CONTAINED HEREIN IS CONFIDENTIAL AND IS THE PRO
_				OF DTS. NO PART OF THIS DRAWING SHALL BE REPRODUCED, DISTRIBUTED, DISCLOSED, OR USED BY ANY PERSON OR ORGANIZAT
				WHOLE OR IN PART, WITHOUT THE PRIOR WRITTEN PERMISSION OF DTS. THIS INFORMATION IS BASED ON SPECIFIC INPUT PARAN

DELTA ECOPOD E400D STANDARD DESIGN FOR BOD REDUCTION **GENERAL ARRANGEMENT**

DESIGN OVERVIEW

HORIZ. SCALE PROJECT NO. VERT. SCALE 02/11/2021 DRAWN BY CGK DESIGNED BY AOB C1.0 01 of 02

treatment systems An Infiltrator Water Technologies Company	L
COPYRIGHT (C) 2021 DELTA TREATMENT SYSTEMS, LLC (DTS). INFORMATION CONTAINED HEREIN IS CONFIDENTIAL AND IS THE PROPERTY OF DTS. NO PART OF THIS DRAWING SHALL BE REPRODUCED, DISTRIBUTED, DISCLOSED, OR USED BY ANY PERSON OR ORGANIZATION, IN WHOLE OR IN PART, WITHOUT THE PRIOR WRITTEN PERMISSION OF DTS. THIS INFORMATION IS BASED ON SPECIFIC INPUT PARAMETERS AND IS FOR BUDGETARY OR PRELIMINARY USE ONLY, USE AND INTERPRETATION OF THIS INFORMATION AND DETERMINION THE	
APPLICABILITY TO A SPECIFIC PROJECT IS AT THE SOLE DISCRETION OF THE USER AND/OR THE ENGINEER OF RECORD.	L

- GENERAL NOTES

 1. ECOPOD REACTOR BOX SHALL BE CONSTRUCTED OF AISI 304/304L STAINLESS STEEL.

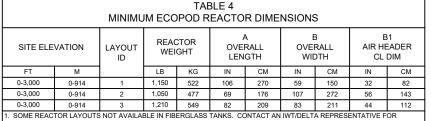
 2. TANK MATERIAL OPTIONS:

 2.1. CARBON STEEL PER ASTM A36 w/COATING PER DELTA STANDARDS,

 2.2. FIBERGLASS REINFORCED PLASTIC (FRP) (NOT ALL MODELS),

 2.3. PRECAST CONCRETE PER ENGINEER OF RECORD REQUIREMENTS, BY OTHERS,

- 2.4. CAST-IN-PLACE CONCRETE PER ENGINEER OF RECORD REQUIREMENTS, BY OTHERS.
 3. SEE INSTALLATION GUIDE FOR INSTALLATION DETAILS.
 4. CONTACT AN IWT/DELTA REPRESENTATIVE REGARDING DEVIATIONS FROM THESE STANDARDS.



ECOPOD TANK

INTERIOR ENVELOPE

4" NPT THD. ADPT.

BY OTHERS

-EFFLUENT WEIR

AIR DISTRIBUTION HEADER

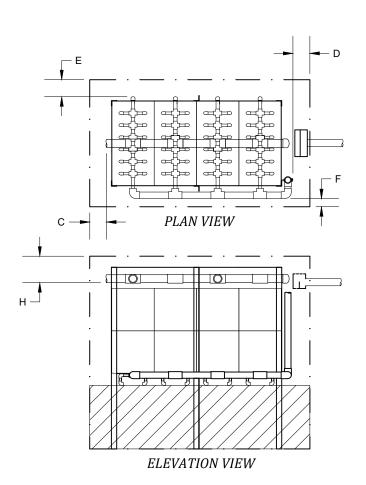
3" SCH40 PVC

-REQ'D AT WEIR CONN.

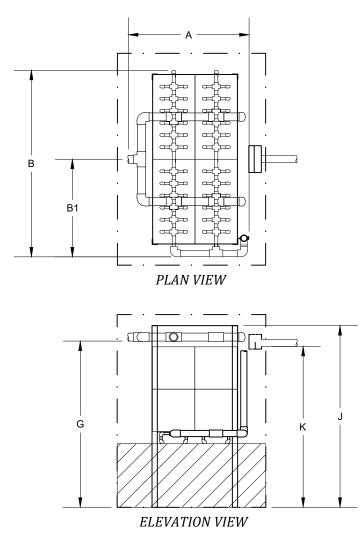
4" OUTLET PIPE BY OTHERS

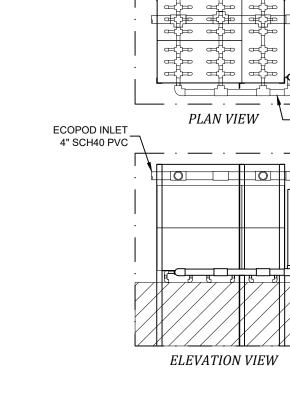
SLOPE PER CODE

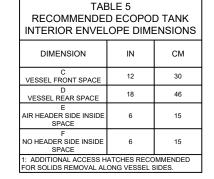
36" MAXIMUM SOLIDS ACCUMULATION DEPTH



LAYOUT 1







REQUIRED E INTERIOR ENVI		
DIMENSION	IN	СМ
G INLET INVERT	92	234
H PLENUM SPACE ABOVE INLET INVERT	10	25
J MEDIA REACTOR HEIGHT	101	257
K OUTLET INVERT	89	226
ONE (1 EA.) INLET AND ONE (1 EA.) OUTLET ACCESS HATCH REQUIRED, 24" DIA MINIMUM.		

LAYOUT 2 LAYOUT 3

	DESCRIPTION	INITIALS	DATE	NO.
COPYR				



Delta Treatment Systems, LLC

DELTA ECOPOD E400D STANDARD DESIGN FOR BOD REDUCTION **GENERAL ARRANGEMENT**

LAYOUT DIMENSIONS

	HORIZ. SCALE	PROJECT NO.
	N/A	N/A
	VERT. SCALE	DATE
	N/A	05/18/2021
ı	DRAWN BY	DESIGNED BY
	CGK	AOB
	DRAWING NO.	SHEET NO.
	C1 1	02 of 02

COPYRIGHT (C) 2021 DELTA TREATMENT SYSTEMS, LLC (DTS). INFORMATION CONTAINED HEREIN IS CONFIDENTIAL AND IS THE PROPERTY OF DTS. NO PART OF THIS DRAWING SHALL BE REPRODUCED, DISTRIBUTED, DISCLOSED, OR USED BY ANY PERSON OR OR ROBANIZATION, IN WHOLE OR IN PART, WITHOUT THE PRIOR WRITTEN PERMISSION OF DTS. THIS INFORMATION IS BASED ON SPECIFIC INPUT PARAMETERS AND IS FOR BUDGETARY OR PRELIMINARY USE ONLY. USE AND INTERPRETATION OF THIS INFORMATION AND DETERMINING THE APPLICABILITY OR SPECIFIC PROJECT IS AT THE SOLD EDISCRETION OF THE USER AND/OR THE REFER OF RECORD.