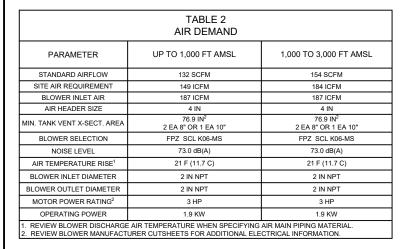
- GENERAL NOTES

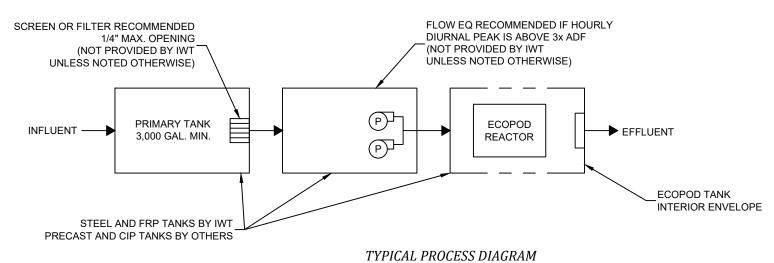
 1. THE DRAWINGS DEPICTED HEREIN REPRESENT PRELIMINARY LAYOUTS OF A WASTEWATER TREATMENT SYSTEM CAPABLE OF TREATING THE DOMESTIC WASTE CONSTITUENTS NOTED IN TABLE 1
- IN TABLE 1.

 ECOPOD REACTOR BOX SHALL BE CONSTRUCTED OF AISI 304/304L STAINLESS STEEL.
 TANK MATERIAL OPTIONS:
 3.1. CARBON STEEL PER ASTM A36 w/COATING PER IWT STANDARDS,

- 3.1. CARBON STEEL PER ASTM ASØ W/COATINE) PER IWI STANDARDS,
 3.2. FIBERGLASS REINFORCED PLASTIC (FRP) (NOT ALL MODELS),
 3.3. PRECAST CONCRETE PER ENGINEER OF RECORD REQUIREMENTS, BY OTHERS,
 3.4. CAST-IN-PLACE CONCRETE PER ENGINEER OF RECORD REQUIREMENTS, BY OTHERS.
 BLOWERS, WEIRS, CONTROL PANELS, AND VARIOUS SMALL PARTS WILL BE SHIPPED UNASSEMBLED AND SECURELY PACKAGED, TO BE INSTALLED BY CONTRACTOR.
 SEE INSTALLATION GUIDE FOR INSTALLATION DETAILS.
- 6. CONTACT AN IWT REPRESENTATIVE REGARDING DEVIATIONS FROM THESE STANDARDS.

TABLE 1 PROCESS PARAMETERS IWT E600S BOD ONLY				
PARAMETER	MINIMUM	MAXIMUM		
AVERAGE DAILY FLOW	-	6,000 GPD		
PEAK DAILY FLOW	-	9,000 GPD		
INFLUENT BOD₅	-	15 LB/DAY		
AIR TEMPERATURE	-	115 °F		
WATER TEMPERATURE	68 °F	68 °F		
RELATIVE HUMIDITY	10%	90%		
SITE ELEVATION	0 FT AMSL	3,000 FT AMSL		





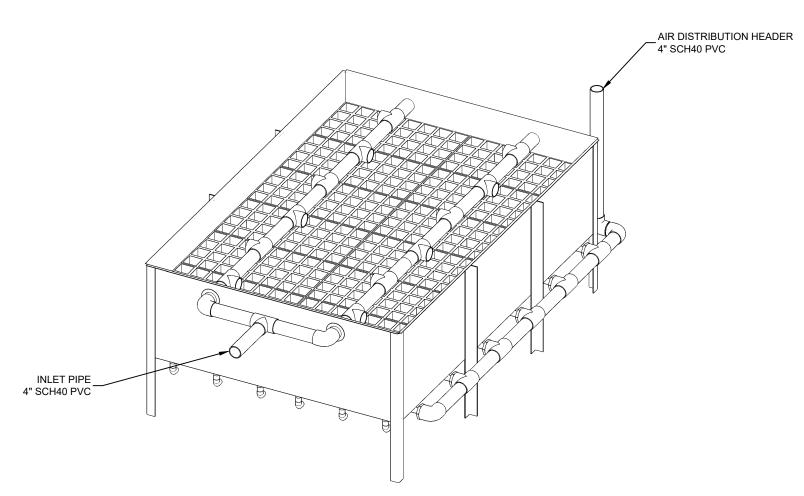


TABLE 3 STANDARD EQUIPMENT LIST

MAKE

FPZ

IWT

IWT

HORIZ, SCALE

DRAWN BY

CGK

C1.0

PROJECT NO.

02/11/2021

AOB

01 of 02

DESIGNED BY

QTY

DESCRIPTION

ECOPOD REACTOR

BLOWER

CONTROL PANEL

24" S.S. EFFLUENT WEIR

MODEL

E600S

PER TABLE 2

PER DESIGN

TROUGH-3.0

ECOPOD REACTOR LAYOUT 2

10	DATE	INITIALS	DESCRIPTION		
A A	10/12/21		ADDED TRIMETRIC VIEW	INFILTRATOR WATER TECHNOLOGIES, LLC	ECOPOD E600S
				Infiltrator 4 BUSINESS PARK RD, OLD SAYBROOK, CT 06475	ECOI OB 20003
\neg				Water Technologies WWW.INFILTRATORWATER.COM	STANDARD DESIGN FOR BOD REDUCTION
\neg				Part of Phone: (800) 221-4436 / EMAIL: INFO@INFILTRATORWATER.COM	OTT WEST WED BESTORT ON BOB NEBOOTION
\neg				m PLS	
				COPYRIGHT (C) 2024 INFILTRATOR WATER TECHNOLOGIES, LLC (IWT). INFORMATION CONTAINED HEREIN IS CONFIDENTIAL AND IS THE PROPERTY OF IWT. NO PART OF THIS DRAWING SHALL BE REPRODUCED, DISTRIBUTED, DISCLOSED, OR USED BY ANY PERSON OR	GENERAL ARRANGEMENT
\neg				ORGANIZATION, IN WHOLE OR IN PART, WITHOUT THE PRIOR WRITTEN PERMISSION OF IWT. THIS INFORMATION IS BASED ON SPECIFIC	
\neg				INPUT PARAMETERS AND IS FOR BUDGETARY OR PRELIMINARY USE ONLY. USE AND INTERPRETATION OF THIS INFORMATION AND	DESIGN OVERVIEW
\neg		t		DETERMINING THE APPLICABILITY TO A SPECIFIC PROJECT IS AT THE SOLE DISCRETION OF THE USER AND/OR THE ENGINEER OF RECORD.	

- GENERAL NOTES
 1. ECOPOD REACTOR BOX SHALL BE CONSTRUCTED OF AISI 304/304L STAINLESS STEEL.
 2. TANK MATERIAL OPTIONS:
 2.1. CARBON STEEL PER ASTM A36 W/COATING PER INT STANDARDS,
 3.1. CARBON STEEL PER ASTM A36 W/COATING PER INT STANDARDS,
 3.1. CARBON STEEL PER ASTM A36 W/COATING PER INT STANDARDS,
 3.1. CARBON STEEL PER ASTM A36 W/COATING PER INT STANDARDS,
 3.1. CARBON STEEL PER ASTM A36 W/COATING PER INT STANDARDS,
 3.1. CARBON STEEL PER ASTM A36 W/COATING PER INT STANDARDS,
 3.1. CARBON STEEL PER ASTM A36 W/COATING PER INT STANDARDS,
 3.1. CARBON STEEL PER ASTM A36 W/COATING PER INT STANDARDS,
 3.1. CARBON STEEL PER ASTM A36 W/COATING PER INT STANDARDS,
 3.1. CARBON STEEL PER ASTM A36 W/COATING PER INT STANDARDS,
 3.1. CARBON STEEL PER ASTM A36 W/COATING PER INT STANDARDS,
 3.1. CARBON STEEL PER ASTM A36 W/COATING PER INT STANDARDS,
 3.1. CARBON STEEL PER ASTM A36 W/COATING PER INT STANDARDS,
 3.1. CARBON STEEL PER ASTM A36 W/COATING PER INT STANDARDS,
 3.1. CARBON STEEL PER ASTM A36 W/COATING PER INT STANDARDS,
 3.1. CARBON STEEL PER ASTM A36 W/COATING PER INT STANDARDS,
 3.1. CARBON STEEL PER ASTM A36 W/COATING PER INT STANDARDS,
 3.1. CARBON STEEL PER ASTM A36 W/COATING PER INT STANDARDS,
 3.1. CARBON STEEL PER ASTM A36 W/COATING PER INT STANDARDS,
 3.1. CARBON STEEL PER ASTM A36 W/COATING PER INT STANDARDS,
 3.1. CARBON STEEL PER ASTM A36 W/COATING PER INT STANDARDS,
 3.1. CARBON STEEL PER ASTM A36 W/COATING PER INT STANDARDS,
 3.1. CARBON STEEL PER ASTM A36 W/COATING PER INT STANDARDS,
 3.1. CARBON STEEL PER ASTM A36 W/COATING PER INT STANDARDS,
 3.1. CARBON STEEL PER ASTM A36 W/COATING PER INT STANDARDS,
 3.1. CARBON STEEL PER ASTM A36 W/COATING PER INT STANDARDS,
 3.1. CARBON STEEL PER ASTM A36 W/COATING PER INT STANDARDS,
 3.1. CARBON STEEL PER ASTM A36 W/COATING PER INT STANDARDS,
 3.1. CARBON STEEL PER ASTM A36 W/COATING PER INT STANDARDS,
 3.1. CARBON STEEL PER ASTM A36 W/COATING PER INT STANDARDS,
 3.1. CARBON ST

- FIBERGLASS REINFORCED PLASTIC (FRP) (NOT ALL MODELS),
 PRECAST CONCRETE PER ENGINEER OF RECORD REQUIREMENTS, BY OTHERS,
- 2.4. CAST-IN-PLACE CONCRETE PER ENGINEER OF RECORD REQUIREMENTS, BY OTHERS.
 3. SEE INSTALLATION GUIDE FOR INSTALLATION DETAILS.
 4. CONTACT AN IWT REPRESENTATIVE REGARDING DEVIATIONS FROM THESE STANDARDS.

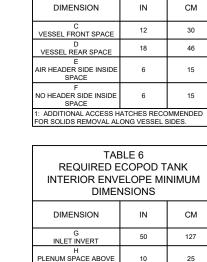
PLAN VIEW

ELEVATION VIEW

TABLE 4 MINIMUM ECOPOD REACTOR DIMENSIONS

SITE ELEVATION		LAYOUT ID	REACTOR WEIGHT		A OVERALL LENGTH		REACTOR OVERALL		OVEI WIE	RALL	AIR HE	ADER
FT	М		LB	KG	IN	СМ	IN	CM	IN	CM		
0-3,000	0-914	1	1,700	772	300	762	60	153	33	84		
0-3,000	0-914	2	1,360	618	167	425	108	275	57	145		
0-1,000	0-305	3	1,500	681	204	519	84	214	45	115		

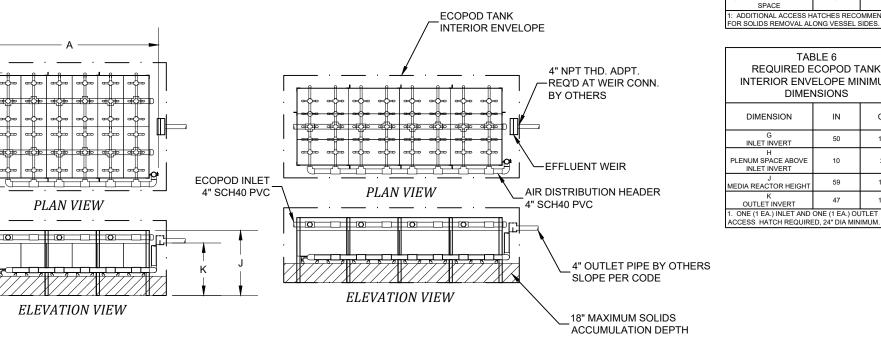
SOME REACTOR LAYOUTS NOT AVAILABLE IN FIBERGLASS TANKS. CONTACT AN IWT REPRESENTATIVE FOR DETAILS.



150

119

TABLE 5 RECOMMENDED ECOPOD TANK INTERIOR ENVELOPE DIMENSIONS



LAYOUT 1 LAYOUT 2 LAYOUT 3

DATE INITIALS DESCRIPTION	
	/// Infiltrato
	Water Technologie
	Part of //AD

В1

INFILTRATOR WATER TECHNOLOGIES, LLC 4 BUSINESS PARK RD, OLD SAYBROOK, CT 06475 WWW INFILTRATORWATER COM PHONE: (800) 221-4436 / EMAIL: INFO@INFILTRATORWATER.COM

COPYRIGHT (C) 2024 INFILTRATOR WATER TECHNOLOGIES, LLC (IWT). INFORMATION CONTAINED HEREIN IS CONFIDENTIAL AND IS THE PROPERTY OF IWT. NO PART OF THIS DRAWING SHALL BE REPRODUCED, DISTRIBUTED, DISCLOSED, OR USED BY ANY PERSON OR ORGANIZATION, IN WHOLE OR IN PART, WITHOUT THE PRIOR WRITTEN PERMISSION OF IWT. THIS INFORMATION IS BASED ON SPECIFIC INPUT PARAMETERS AND IS FOR BUDGETARY OR PRELIMINARY USE ONLY, USE AND INTERPRETATION OF THIS INFORMATION AND DETERMINNOT THE APPLICABILITY TO A SPECIFIC PROJECT IS AT THE SOLEY, DISCRETION OF THE USER ANDOR THE EMBINEER OF RECORD.

ECOPOD E600S	
STANDARD DESIGN FOR BOD REDUCTION	

ECOPOD E600S	N/A	N/A
ADD DECICAL FOR BOD DEDUCTION	VERT. SCALE	DATE
ARD DESIGN FOR BOD REDUCTION	N/A	05/19/2021
	DRAWN BY	DESIGNED BY
CENEDAL ADDANICEMENT	CGK	AOB
GENERAL ARRANGEMENT	DRAWING NO.	SHEET NO.
LAYOUT DIMENSIONS	C1.1	02 of 02

HORIZ. SCALE PROJECT NO.